

# **CAN Series Products**

# **Universal PCI CAN Communication Card**









PISO-CAN400U-D



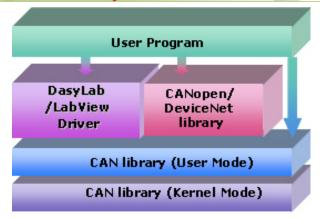
PISO~CAN400U-T

The PISO-CAN400U can represents an economic solution of an active CAN board. It has four independent CAN bus communication ports with 5-pin screw terminal connector or 9-pin D-sub connector, and has the ability to cover a wide range of CAN applications. Besides, PISO-CAN400U uses the new CAN controller Phillips SJA1000T and transceiver 82C250, which provide bus arbitration, error detection with auto correction and re-transmission function. It can be installed in both 3.3 V and 5 V PCI slot and supported truly "Plug & play".

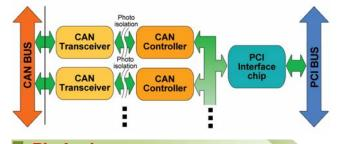
#### **Features**

- Compatible with CAN 2.0 parts A and B
- Fully compatible with ISO 11898-2 standard
- Support CAN bard from 10 kbps ~ 1 Mbps
- 2500 Vrms photo couple isolation on the CAN bus
- Universal PCI supports both 5 V and 3.3 V PCI bus
- Built-in jumper to select  $120 \Omega$  terminal resister
- 3 kV galvanic isolation
- 4 independent CAN channels
- Direct memory mapping to the CAN controller
- Provide VB6.0, VC++6.0, Delphi, BCB6.0 demos
- LabView/DASYLab driver
- Driver support Windows 98/ME/NT/2K/XP/7

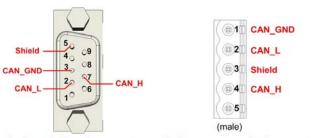
## Software Layer



#### Hardware architecture



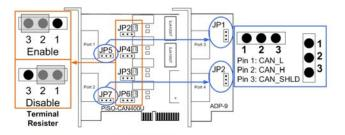
#### **Pin Assignments**



9 pin male D-sub connector

5 pin screw terminal connector

#### **Terminal Resistor**



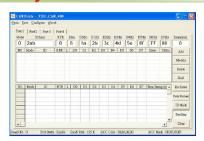




## Hardware Specifications

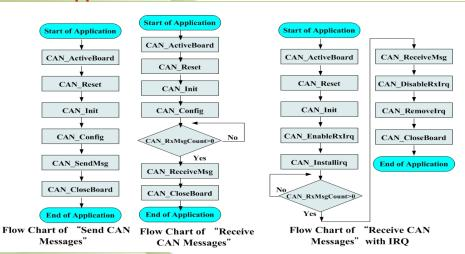
Model Name	PISO-CAN400U-D	PISO-CAN400U-T
<b>Bus Interface</b>		
Туре	Universal PCI, 3.3 V and 5 V, 33 MHz, 32-bit, plug and play	
<b>CAN Interface</b>		
Controller	NXP SJA1000T with 16 MHz clock	
Transceiver	NXP 82C250	
Channel number	4	
Connector	9-pin male D-Sub	5-pin screwed terminal block
Baud Rate (bps)	10 k, 20 k, 50 k, 125 k, 250 k, 500 k, 800 k, 1 M (allow user-defined baud rate)	
Terminator Resistor	Jumper for 120 Ω terminator resistor	
Power		
Power Consumption	300 mA @ 5 V	
Software		
Driver	Windows 98/ME/NT/2K/XP/7, Linux 2.6.37, LabView, DASYLab	
Library	VB 6.0, VC++ 6.0, BCB 6.0, Delphi 4.0	
Mechanism		
Dimensions	126mm x 22mm x 85mm (W x L x H)	
Environment		
Operating Temp.	0 ~ 60 °C	
Storage Temp.	-20 ~ 70 °C	
Humidity	5 ~ 85% RH, non-condensing	

### Utility



- Can be a CAN system monitor tool with CAN cards
- Can test CAN cards
- Send/Receive/Record CAN messages
- Provide cyclic transmission function
- Record the CAN messages with filter ID with time stamp

## Flow Diagram for Applications



## Ordering Information

PISO-CAN400U-D CR	4-Port Isolated Protection CAN Communication Board with 9-pin D-sub connector (RoHS)	
PISO-CAN400U-T CR	4-Port Isolated Protection CAN Communication Board with 5-pin Screw Terminal Connector (RoHS)	